

<u>CONFIDENTIAL AND TRADE SECRET INFORMATION OF NATURAL GAS FUEL SYSTEMS, INC. dba MOMENTUM FUEL TECHNOLOGIES</u> This document and the information in it is confidential, proprietary and trade secret information of Natural Gas Fuel Systems, Inc. dba Momentum Fuel Technologies on behalf of itself and its subsidiaries and affiliates ("Momentum"). It contains information intended only for the person to whom it is transmitted and may not be disclosed to any third party, in whole or in part, or used to manufacture anything shown or referred to herein, without Momentum's express, written permission. This document must be returned to Momentum on request.

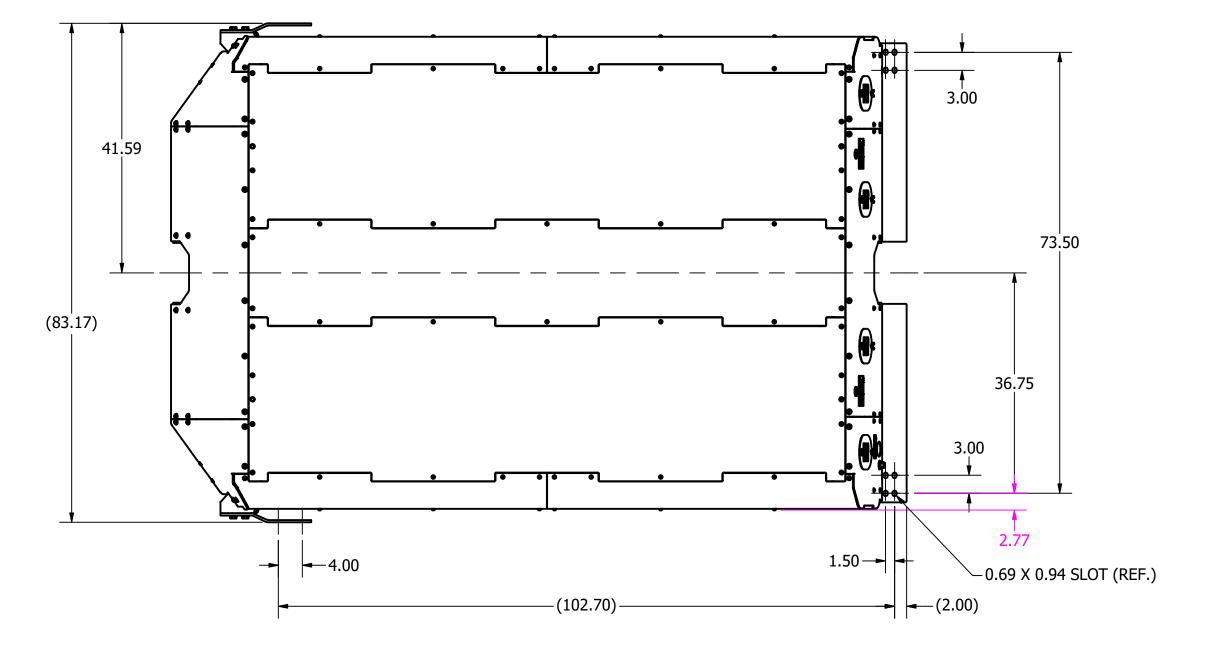
Any form of reproduction, dissemination, copying, disclosure, modification, distribution, and or publication of this document and the information contained herein is strictly prohibited.

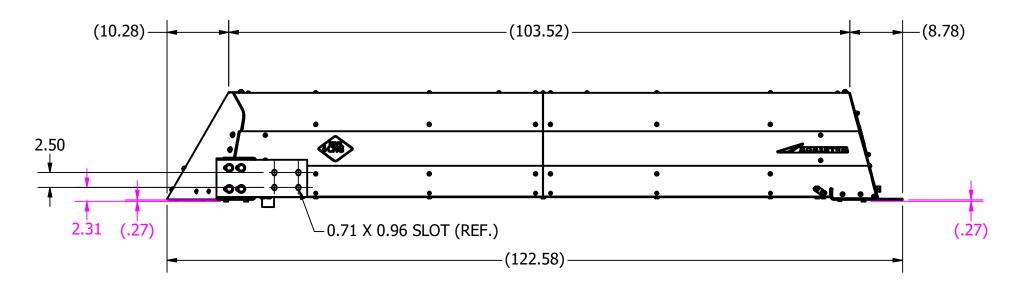
This notice must appear on any complete or partial reproduction of this document or the information contained herein.

Copyright © 2016 Natural Gas Fuel Systems, Inc. dba Momentum Fuel Technologies. All rights reserved.

 \rightarrow

R





NOTES:

- 1) FOR INFORMATION NOT CONTAINED IN THIS PRINT REFERENCE THE MATH DATA FOR THIS PART (400-007500-6201113)
- 2) ALL DIMENSIONS ARE IN INCHES
- 3) PART SHALL BE FREE OF BURRS, FLASH AND SHARP EDGES
 4) MATERIAL: OR EQUIVALENT MINIMUM YIELD STRENGTH: XX KSI
- ESTIMATED WEIGHT: XX.XX LBS
- 5) INITIAL USE:
- 6) PART NUMBER, REV LEVEL, AND SUPPLIER CODE REQUIRED ON ALL PARTS. REFER TO DRAWING FOR SPECIFIC LOCATION, WHERE APPLICABLE. ETCH, STAMP, OR OTHERWISE PERMANENT MARKINGS SHALL BE PLACED IN SUCH A WAY THAT THEY ARE VISIBLE AFTER PART IS COATED OR PAINTED. SMALLER PARTS SHOULD HAVE THE INFORMATION ATTACHED BY THE BEST METHOD POSSIBLE. ALTERNATE MEANS OF ATTACHING INFORMATION MUST BE APPROVED
- 7) PART SHOWN IS LEFT HAND (LH)
- LH PART NUMBER IS XXXX-XXXXL
- RH PART NUMBER IS XXXX-XXXXR
- (RH PART IS OPPOSITE, MIRROR OF WHAT IS SHOWN)

THREE PLACES	.XXX	±.010
FOUR PLACES	.XXXX	±.0010
ANGLES		±1.0
ALL MACHINED	SURFACES TO) BE 250 RMS
UNLESS NOTED		

.Х

ONE PLACE

6

TWO PLACES .XX

ALL DIMENSION TOLERANCES UNLESS NOTED

±.06

±.03

		8.47	
		9.96	
		$\overline{\mathbf{T}}$	
			τιντος
		DO NOT SCALE THIS F	PRINT
DRAWN BellingerJ	12/13/201	8 MOMENTUM FUEL TECHNOLOGIES	PRINT
DRAWN BellingerJ CHECKED	12/13/201	18 MOMENTUM FUEL TECHNOLOGIES 1051 Republic Drive, Suite 200 Roanoke, TX 76262	PRINT
BellingerJ	12/13/201	.8 MOMENTUM FUEL TECHNOLOGIES 1051 Republic Drive, Suite 200 Reapeled TX, 76262	PRINT
BellingerJ CHECKED QA	12/13/201	8 MOMENTUM FUEL TECHNOLOGIES FUEL TECHNOLOGIES TITLE	
BellingerJ CHECKED	12/13/201	 MOMENTUM FUEL TECHNOLOGIES MOMENTUM FUEL TECHNOLOGIES 1051 Republic Drive, Suite 200 Roanoke, TX 76262 TITLE ROOF MOUNT SYSTEM - 75 DGE, NEV 	
BellingerJ CHECKED QA	12/13/201	 MOMENTUM FUEL TECHNOLOGIES MOMENTUM FUEL TECHNOLOGIES 1051 Republic Drive, Suite 200 Roanoke, TX 76262 TITLE ROOF MOUNT SYSTEM - 75 DGE, NEW FRONT LOADER WITH TOP DOOR 	V WA
BellingerJ CHECKED QA MFG APPROVED	12/13/201	.8 MOMENTUM FUEL TECHNOLOGIES PUEL TECHNOLOGIES 1051 Republic Drive, Suite 200 Roanoke, TX 76262 TITLE ROOF MOUNT SYSTEM - 75 DGE, NEW FRONT LOADER WITH TOP DOOR SIZE DWG NO	
BellingerJ CHECKED QA MFG	12/13/201	 MOMENTUM FUEL TECHNOLOGIES MOMENTUM FUEL TECHNOLOGIES 1051 Republic Drive, Suite 200 Roanoke, TX 76262 TITLE ROOF MOUNT SYSTEM - 75 DGE, NEW FRONT LOADER WITH TOP DOOR 	V WA

4.95 4.95 2.41 1.22 5.63 8.47 9.96

0
õ.

С

 \rightarrow

R

A

		7	6 5	V	4		3	
	-1		PARTS LIST			1	1	PARTS LIS
ITEM	QTY	PART NUMBER	DESCRIPTION		ITEM	QTY	PART NUMBER	
1	1	ME04-1948	STRUCTURE - CHANNEL, FRONT MTG, LONGITUDINAL ROOF, NEW WAY TOP DOOR		54	1	MC41-1633	BRACKET - C
2	1	ME04-1963	STRUCTURE - CHANNEL, REAR MTG, LONGITUDINAL ROOF, NEW WAY TOP DOOR		55	2	MC41-1630	BRACKET - C
3	4	ME04-1958	STRUCTURE - ANGLE VERTICAL OPPOSITE, WELDMENT, NEW WAY ROOF MOUNT		56	2	MC41-1634	COVER - NEV
4	4	ME04-1959	STRUCTURE - ANGLE VERTICAL, NEW WAY ROOF MOUNT WELDMENT		57	2	MC41-1636	COVER - PAN
5	2	ME04-1961	STRUCTURE - ANGLE VERTICAL CENTER, OPPOSITE WELDMENT, NEW WAY ROOF MOUNT		58	1	MC41-1637	COVER - PAN
6	2	ME04-1962	STRUCTURE - ANGLE VERTICAL CENTER WELDMENT, NEW WAY ROOF MOUNT		59	2	ME04-1969	STRUCTURE
7	4	ME04-1968	STRUCTURE - TOP COVER, CENTER LONGITUDINAL ROOF MOUNT		60	2	ME04-1970	STRUCTURE
8	2	ME04-1971	STRUCTURE - TOP COVER, CENTER, OUTBOARD, LONGITUDINAL ROOF MOUNT		61	1	ME04-1974	STRUCTURAL
9	1	ME04-1972	STRUCTURE - BOTTOM COVER, CENTER TUNNEL, LONGITUDINAL ROOF MOUNT		62	164	MH27-1001-006-16-125-YZ-008-HH	HARDWARE
10	2	ME04-1949	STRUCTURE - SUPPORT, FRONT COVER, NEW WAY ROOF MOUNT		63	454	MH27-1004-M06-FL-SS-008	WASHER - 3/
11	2	ME04-1950	STRUCTURE - SUPPORT, FRONT COVER, OPPOSITE WELDMENT, NEW WAY ROOF MOUNT		64	200	MH27-1003-006-16-YZ-008-NL	NUT - NYLON
12	4	MS19-1600	VALVE-TANK, OMB BETA NEW PLUS		65	1	ME04-1991	STRUCTURA
13	4	ME04-1058-R0331	STRUCTURE - NECK BLOCK, INSERT, ANODIZED BLUE		66	1	ME04-1977	STRUCTURE
14	8	ME04-1128-N	STRUCTURE NECK BLOCK, THREADED, ANODIZED BLUE, M56-2 THREAD		67	1	ME04-1979	STRUCTURE
15	4	MD04-1000	BUSHING - NECK BLOCK, INSERT BUSHING		68	2	ME04-1975	STRUCTURE
16	4	MA01-1106-N	TANK - 15.75" X 100", LUXFER, 250L WATER VOLUME		69	180	MH27-1009	NUT - HALF
17	5	MW18-1000	PRD - OMB YORK		70	2	MT21-2004-RED	TUBING 1/2"
18	30	MF17-1015			71	2	MT21-2004-N	TUBING 1/2"
19	1	MD23-1176-N	BRACKET - PRD MOUNT, TOP DOOR, ROOF MOUNT		72	38	MH27-1001-006-16-150-YZ-008-HH	HARDWARE ·
20	1	SS_810_61	FITTING - BULKHEAD 1/2" TUBE, STRAIGHT		73	1	MD23-1683	BRACKET - H
21	1	MF17-1013	ELBOW - 90° 1/2" STANDARD O-RING X 1/2" ORFS (O-RING FACE SEAL)		74	124	MH27-1001-004-20-100-ZN-008-BH	HARDWARE
22	1	MF17-1016	PLUG - #8 ORING BOSS		75	72	MH27-1001-004-20-100-YZ-008-HH	HARDWARE ·
23	2	MF17-1023	FITTING - UNION TEE -8 X-8 X-8		76	36	MH27-1001-006-16-125-ZN-008-BH	HARDWARE ·
24	1	MT21-1991-YELLOW	TUBING 1/2" - NEW WAY, HP FUEL, TANK TO BULKHEAD		77	38	MH27-1010	NUT - HALF I
25	2	MT21-1992-YELLOW	TUBING 1/2" - NEW WAY, HP FUEL, TANK TO TANK		78	8	MH27-1001-010-11-200-YZ-008-HH	HARDWARE
26	1	MT21-1993-YELLOW	TUBING 1/2" - NEW WAY, HP FUEL, TANK 2 TO TANK 3		79	8	MH27-1003-010-11-YZ-008-NL	NUT - LOCK,
27	1	MT21-1995-RED	TUBING 1/2" - NEW WAY, PRD SUPPLY,LEFT-HAND, TEE TO PRD		80	10	MH27-1003-004-20-YZ-008-NL	NUT - NYLON
28	1	MT21-1996-RED	TUBING 1/2" - NEW WAY, PRD SUPPLY, LEFT-HAND, PRD TO PRD, FRONT		81	2	ME04-1982	STRUCTURE
29	1	MT21-1998-RED	TUBING 1/2" - NEW WAY, PRD SUPPLY, RIGHT-HAND, TEE TO PRD		82	222	MH27-1004-004-FL-YZ-008	WASHER - FL
30	1	MT21-1999-N	TUBING 1/2" - NEW WAY, PRD VENT, LEFT-HAND, PRD TO VENT		83	2	MH27-1017	U-NUT 1/4"-2
1	1	MT21-2000-N	TUBING 1/2" - NEW WAY, PRD VENT, LEFT-HAND, PRD TO PRD, FRONT		84	4	MB34-1110-N	DECAL - HIG
2	1	MF17-1022	FITTING – TEE - SWIVEL RUN -8 FEMALE SWIVEL X-8X-8 ORFS		85	14	MB34-1109-N	DECAL - PRD
33	1	MT21-1997-RED	TUBING 1/2" - NEW WAY, PRD SUPPLY, RIGHT-HAND, PRD TO PRD, FRONT		86	10	MB34-1632	DECAL-PRD \
34	1	MT21-2002-N	TUBING 1/2" - NEW WAY, PRD VENT, RIGHT-HAND, PRD TO VENT		87	1	MB34-1614	DECAL - TAN
35	4	MF38-1601	O-RING - O-RING BOSS, TANK VALVE - 216BN90		88	2	MB34-1145-N	DECAL - PRD
36	4	MF17-1629	FITTING - PLUG, COBHAM		89	4	MB34-1135-N	DECAL - MAN
37	1	MT21-2001-N	TUBING 1/2" - NEW WAY, PRD VENT, RIGHT-HAND, PRD TO PRD, FRONT		90	2	MB34-1100-N	DECAL - 3600
38	3	ME04-1952	STRUCTURE - SUPPORT, REAR COVER WELDMENT OPPOSITE, NEW WAY ROOF MOUNT		91	2	MB34-1001-DECAL	EMBLEM - MO
39	3	ME04-1951	STRUCTURE - SUPPORT, REAR COVER, WELDMENT, NEW WAY ROOF MOUNT		92	8	MH27-1014	U-NUT - 1/4"
40	4	MD18-1604	BRACKET - NEW WAY, TUBING SUPPORT ASSEMBLY		93	8	MH27-1102-N	FASTENER -
41	6	MD20-1007	CLAMP - TUBE, DOUBLE, 1/2"		94	16	MH27-1001-008-13-550-YZ-008-HH	HARDWARE
42	6	MD20-1008	PLATE - CLAMP, DOUBLE 1/2"		95	16	MH27-1003-008-13-YZ-008-NL	NUT - NYLON
43	16	MH27-1001-004-20-225-YZ-008-HH	HARDWARE - BOLT 1/4"-20 X 2.25, YELLOW ZINC, HEX HEAD, GRADE 8	-	97	1	MB34-1007 wImage	
44	1	MC41-1622	COVER - NEW WAY, REAR, CENTER	-	98	1	MC41-1660	COVER - NEV
45	1	MC41-1620	COVER - NEW WAY, REAR, LH	-	99	1	MC41-1661	COVER - NEV
46	1	MC41-1628	COVER - NEW WAY, REAR, RH	-	100	1	MC41-1662	COVER - NEV
47	4	MC40-1600	COVER - RM - ZR, REAR VALVE ACCESS	-	101	1	MC41-1663	COVER - NEV
48	1	MC41-1624	COVER - FRONT CENTER, NEW WAY, ROOF MOUNT		102	5	MT21-2124-RED	TUBING 1/2"
49	1	MC41-1623	COVER - FRONT RIGHT CORNER, NEW WAY, ROOF MOUNT		102	2	ME29-1678	
	1	MC41-1625	COVER - FRONT LH, NEW WAY, ROOF MOUNT		103	<u> </u>	MF17-1150-N	
50 51	1 2	MC41-1625 MC41-1626	COVER - FRONT LH, NEW WAY, ROOF MOUNT COVER - FRONT BOTTOM, NEW WAY, ROOF MOUNT		104	1	MT21-2131-RED	TUBING 3/8"
51 52	2	MC41-1626 MC41-1631	BRACKET - COVER, ANGLE SUPPORTS, NEW WAY TOP DOOR ROOF MOUNT	-	105	1	MD04-1920	BRACKET - N
	<u>ک</u>					1 <u>1</u>		
53		MC41-1632	BRACKET - COVER SUPPORT, RH	J	107	1 1	MF17-1628	FITTING - UN
					108		MG04-1600	SUPPORT - G
					109	32	MH27-1004-008-FL-YZ-008	WASHER - FL
					110		MG25-1607	GAUGE, 0-60
					111	2	ME18-1000-RED	CENTER BAC

CONFIDENTIAL AND TRADE SECRET INFORMATION OF NATURAL GAS FUEL SYSTEMS, INC. dba MOMENTUM FUEL TECHNOLOGIES

This document and the information in it is confidential, proprietary and trade secret information of Natural Gas Fuel Systems, Inc. dba Momentum Fuel Technologies on behalf of itself and its subsidiaries and affiliates ("Momentum"). It contains information intended only for the person to whom it is transmitted and may not be disclosed to any third party, in whole or in part, or used to manufacture anything shown or referred to herein, without Momentum's express, written permission. This document must be returned to Momentum on request.

Any form of reproduction, dissemination, copying, disclosure, modification, distribution, and or publication of this document and the information contained herein is strictly prohibited.

This notice must appear on any complete or partial reproduction of this document or the information contained herein.

Copyright © 2016 Natural Gas Fuel Systems, Inc. dba Momentum Fuel Technologies. All rights reserved.

ALL DIMENSION TOLERANCES UNLESS NOTED ONE PLACE .Χ ±.06 TWO PLACES .XX ±.03 ±.010 THREE PLACES .XXX FOUR PLACES .XXXX ±.0010 ALL MACHINED SURFACES TO BE 250 RMS UNLESS NOTED.

4

2 MF18-1000-RED

126

MH27-1006-004-LK-YZ-008

36 MH27-1006-006-LK-YZ-008

111

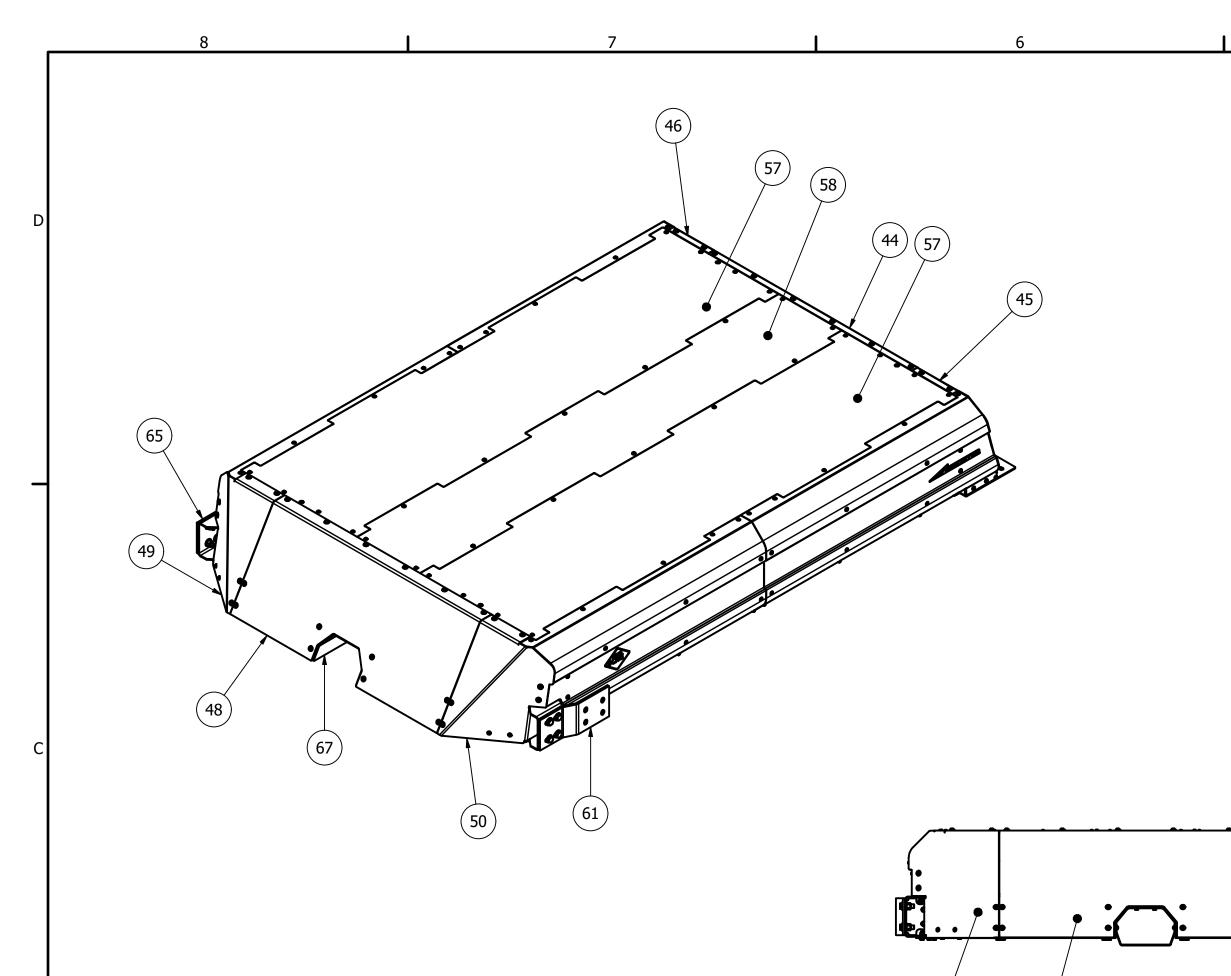
112

113

	2	1	
PARTS LIS	Γ]
	DESCRIPTION		
	VER SUPPORT, LH		
	VER, LH ANGLE SUPPORTS, NEW WAY TOP DOOR ROOF MOUNT		
	WAY, BOTTOM		
	L, TOP, OUTBOARD, NEW WAY ROOF MOUNT		
	EL, TOP, CENTER, NEW WAY ROOF MOUNT		
	BOTTOM COVER, OUTBOARD, LONGITUDINAL ROOF MOUNT		D
	TOP COVER, OUTBOARD, LONGITUDINAL ROOF MOUNT - FRONT MOUNTING PLATE, NEW WAY ROOF MOUNT, LH		
	BOLT 3/8"-16 X 1.25, YELLOW ZINC, HEX HEAD, GRADE 8		
	, YELLOW ZINC, GRADE 8		
	LOCKING, 3/8"-16, YELLOW ZINC GRADE 8		
	- FRONT MOUNTING PLATE, NEW WAY ROOF MOUNT, RH		
	BOTTOM COVER, REAR CENTER TUNNEL, LONGITUDINAL ROOF MOUNT		
	BOTTOM COVER, FRONT CENTER TUNNEL, LONGITUDINAL ROOF MOUNT		
	CHANNEL, CENTER TUNNEL SUPPORT, FRONT / REAR		
	EX RIVET - 1/4"-20 (GRIP RANGE 0.165-0.260)		
	PRD TO PRD, TOP CENTER, NEW WAY, PAINTED RED		
-	PRD TO PRD, TOP CENTER, NEW WAY		L
	BOLT 3/8"-16 X 1.50, YELLOW ZINC, HEX HEAD, GRADE 8		
	DRAULIC CYLINDER SUPPORT, NEW WAY TOP DOOR ROOF MOUNT		
HARDWARE -	BOLT 1/4"-20 X 1.00, YELLOW ZINC, BUTTON HEAD, GRADE 8		
HARDWARE -	BOLT 1/4"-20 X 1.00, YELLOW ZINC, HEX HEAD, GRADE 8		
HARDWARE -	BOLT 3/8"-16 X 1.25, YELLOW ZINC, BUTTON HEAD, GRADE 8		
NUT - HALF H	EX RIVET, 3/8"-16, GRADE 5, (GRIP RANGE 0.150" - 0.312")		
HARDWARE -	BOLT 5/8"-11 X 2.00, YELLOW ZINC, HEX HEAD, GRADE 8		
· ·	5/8"-11 NYLON LOCKING, YELLOW ZINC, GRADE 8		
	LOCKING, 1/4"-20, YELLOW ZINC, GRADE 8		
	UPPER CHANNEL WELDMENT, NEW WAY TOP DOOR ROOF-MOUNT		
	AT , 1/4" YELLOW ZINC, HARDENED (GRADE 8)		
U-NUT 1/4"-20			С
	PRESSURE CNG		
DECAL - PRD, DECAL-PRD V	HIGH PRESSURE		
	PRESSURE, RED BORDER		
	/ENT LOCATION, (NFPA)		
	JAL SHUT OFF VALVE INSIDE		
DECAL - 3600			
EMBLEM - MO			
U-NUT - 1/4"			1
	/ING SCREW STAMPED, 004-20-075-ZN		
	BOLT, 1/2"-13 X 5.50, YELLOW ZINC, HEX HEAD, GRADE 8		
	LOCKING, 1/2"-13, YELLOW ZINC, GRADE 8		
			7
_	WAY, SIDE, LH FRONT, 75 DGE SYSTEM		
COVER - NEW	WAY, SIDE, LH REAR, 75 DGE SYSTEM		
COVER - NEW	WAY, SIDE, RH FRONT, 75 DGE SYSTEM		
COVER - NEW	WAY, SIDE, RH REAR, 75 DGE SYSTEM		
TUBING 1/2" ·	NEW WAY, PRD SUPPLY, VALVE TO TEE		
	NEW WAY, TANK PRESSURE, PRD SUPPLY, SWAGELOK GAUGE		
	N-STRUCTURAL, BULKHEAD\PRESSURE GAUGE, MOUNT, SWAGELOK GAUGE		
	ON, 90° ELBOW, TUBE, 3/8" TUBE OD		
SUPPORT - GA			В
	AT , 1/2", YELLOW ZINC, HARDENED (GRADE 8)		
· ·	0 PSI, 2.5" DIAMETER PANEL MOUNT, SILICONE FILED, 3/8" TUBE STUB CONNECTION		
CAP - VENT, H	,		
WASHER - 1/4	", LOCK WASHER, YZ, GRADE 8 ", LOCK WASHER, YZ, GRADE 8		

DO NOT SCALE THIS PRINT

DRAWN BellingerJ	12/13/2018	MOMENTUN	MOMENTUM FUEL TECHNOL 1051 Republic Drive, Suite 2	
CHECKED		FUEL TECHNOLOGIES	Roanoke, TX 76262	
QA		TITLE		ļ
MFG		ROOF MO	JNT SYSTEM - 75 D	GE, NEW WAY,
		FRONT LC	ADER WITH TOP D	OOR
APPROVED			1	
Part Mass		SIZE	DWG NO	REV
Part Mass		D	400-007500-620	01113
		SCALE	SHE	ET 2 OF 5
	2			1



CONFIDENTIAL AND TRADE SECRET INFORMATION OF NATURAL GAS FUEL SYSTEMS, INC. dba MOMENTUM FUEL TECHNOLOGIES This document and the information in it is confidential, proprietary and trade secret information of Natural Gas Fuel Systems, Inc. dba Momentum Fuel Technologies on behalf of itself and its subsidiaries and affiliates ("Momentum"). It contains information intended only for the person to whom it is transmitted

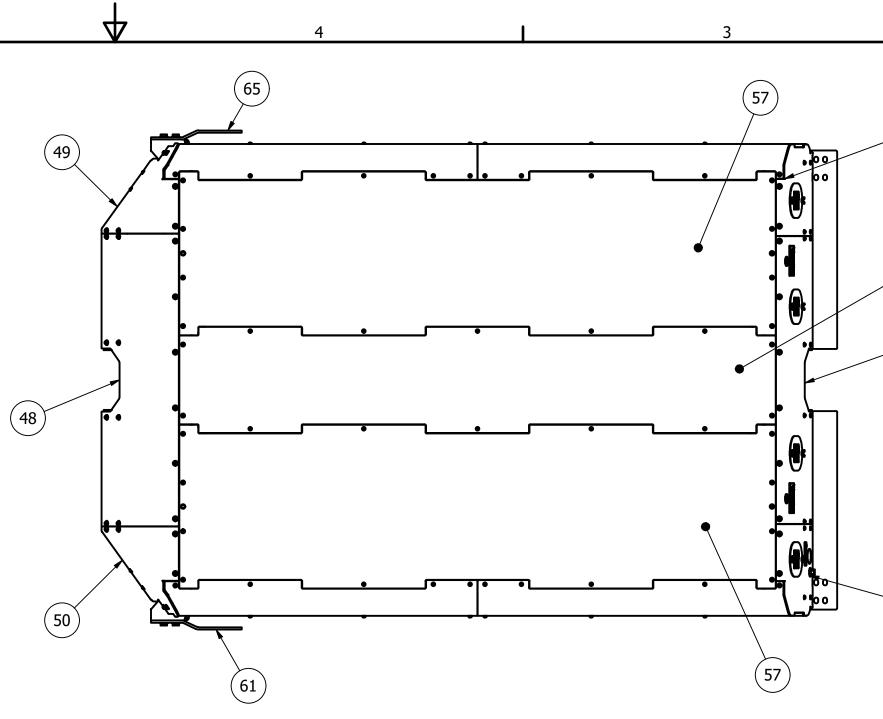
and may not be disclosed to any third party, in whole or in part, or used to manufacture anything shown or referred to herein, without Momentum's express, written permission. This document must be returned to Momentum on request.

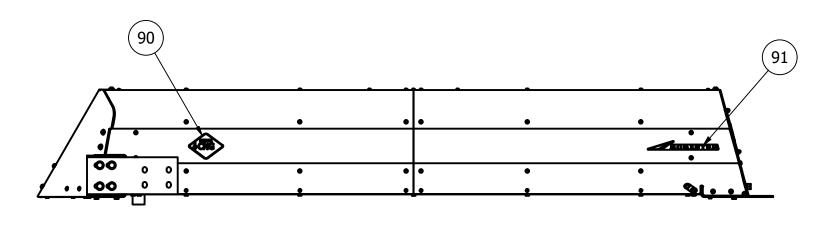
Any form of reproduction, dissemination, copying, disclosure, modification, distribution, and or publication of this document and the information contained herein is strictly prohibited.

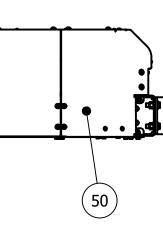
This notice must appear on any complete or partial reproduction of this document or the information contained herein.

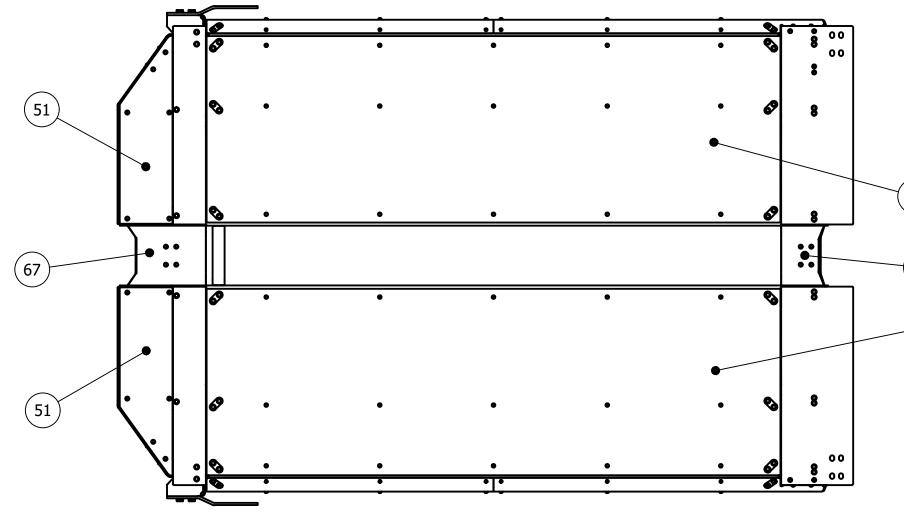
Copyright © 2016 Natural Gas Fuel Systems, Inc. dba Momentum Fuel Technologies. All rights reserved.

A







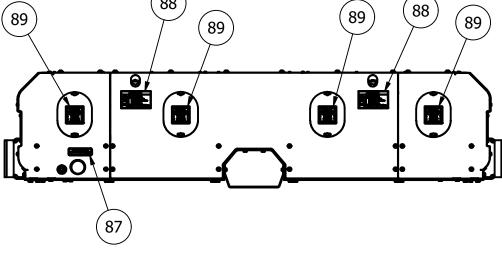


ALL DIMENSION TOLERANCES UNLESS NOTED ONE PLACE ±.06 .Χ TWO PLACES .XX ±.03 ±.010 THREE PLACES .XXX FOUR PLACES .XXXX ±.0010 ALL MACHINED SURFACES TO BE 250 RMS UNLESS NOTED.

ΔŊ

DRAWN BellingerJ	12/13/2018	MOMENTUN	MOMENTUM FUEL TECHNOLOGIES 1051 Republic Drive, Suite 200
CHECKED		FUEL TECHNOLOGIES	Roanoke, TX 76262
QA		TITLE	
MFG		ROOF MO	UNT SYSTEM - 75 DGE, NEW WAY
		FRONT LC	ADER WITH TOP DOOR
APPROVED		l	
Daut Maine		SIZE	DWG NO REV
Part Mass N/A		D	400-007500-6201113
		SCALE	SHEET 3 OF 5
	2		1

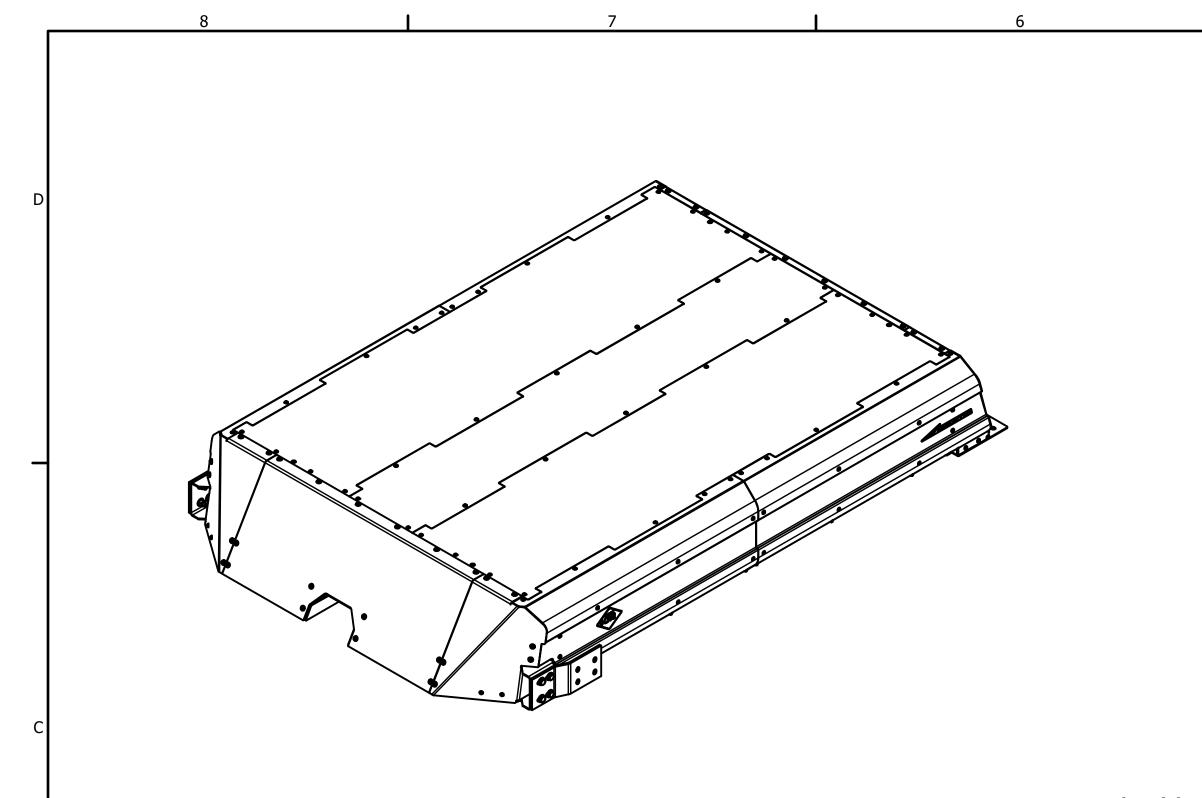
DO NOT SCALE THIS PRINT



─(56)

(66)

(56)



P

CONFIDENTIAL AND TRADE SECRET INFORMATION OF NATURAL GAS FUEL SYSTEMS, INC. dba MOMENTUM FUEL TECHNOLOGIES This document and the information in it is confidential, proprietary and trade secret information of Natural Gas Fuel Systems, Inc. dba Momentum Fuel Technologies on behalf of itself and its subsidiaries and affiliates ("Momentum"). It contains information intended only for the person to whom it is transmitted and may not be disclosed to any third party, in whole or in part, or used to manufacture anything shown or referred to herein, without Momentum's express, written permission. This document must be returned to Momentum on request.

Any form of reproduction, dissemination, copying, disclosure, modification, distribution, and or publication of this document and the information contained herein is strictly prohibited.

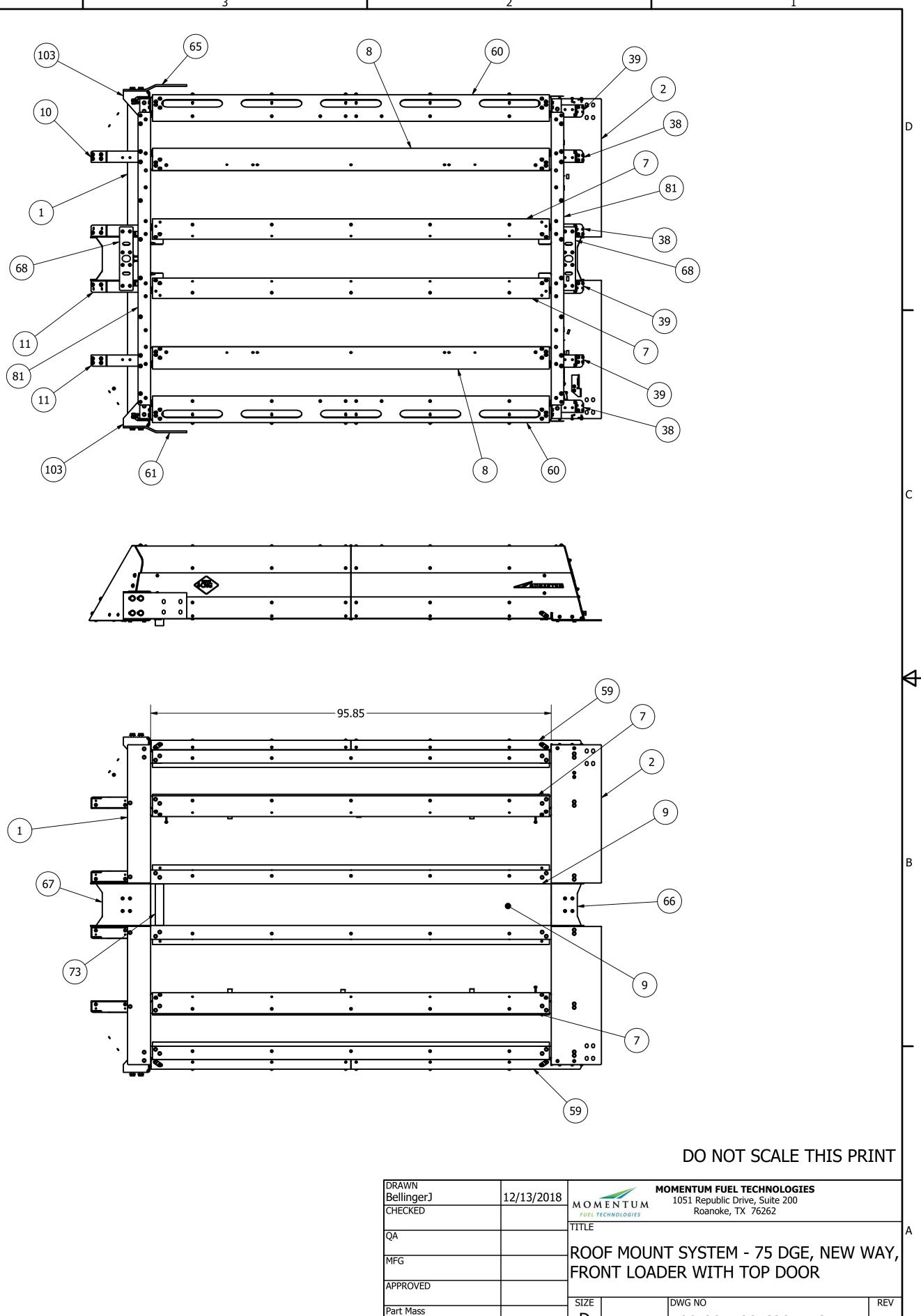
This notice must appear on any complete or partial reproduction of this document or the information contained herein.

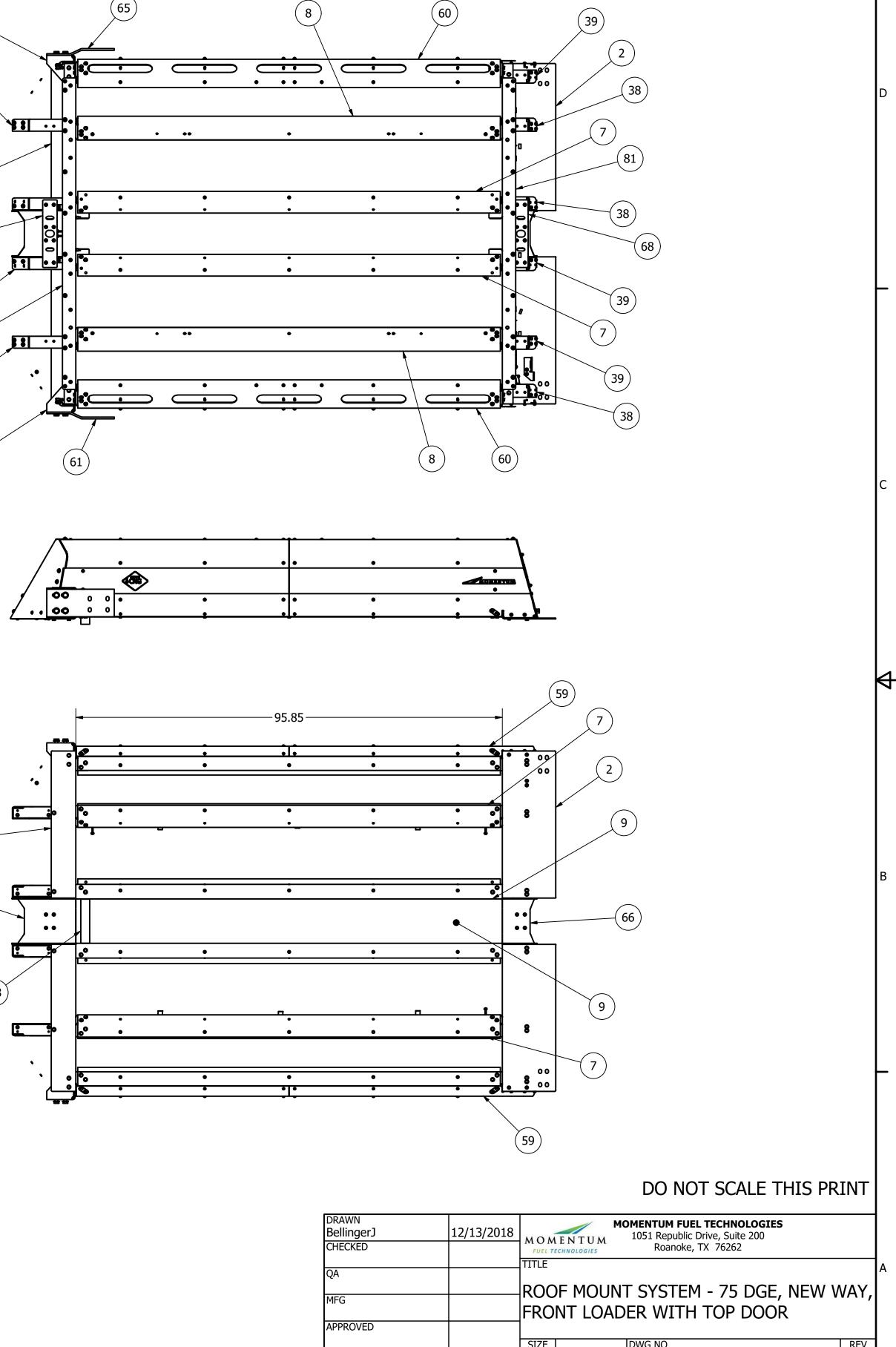
Copyright © 2016 Natural Gas Fuel Systems, Inc. dba Momentum Fuel Technologies. All rights reserved.

 \Rightarrow

B

Α



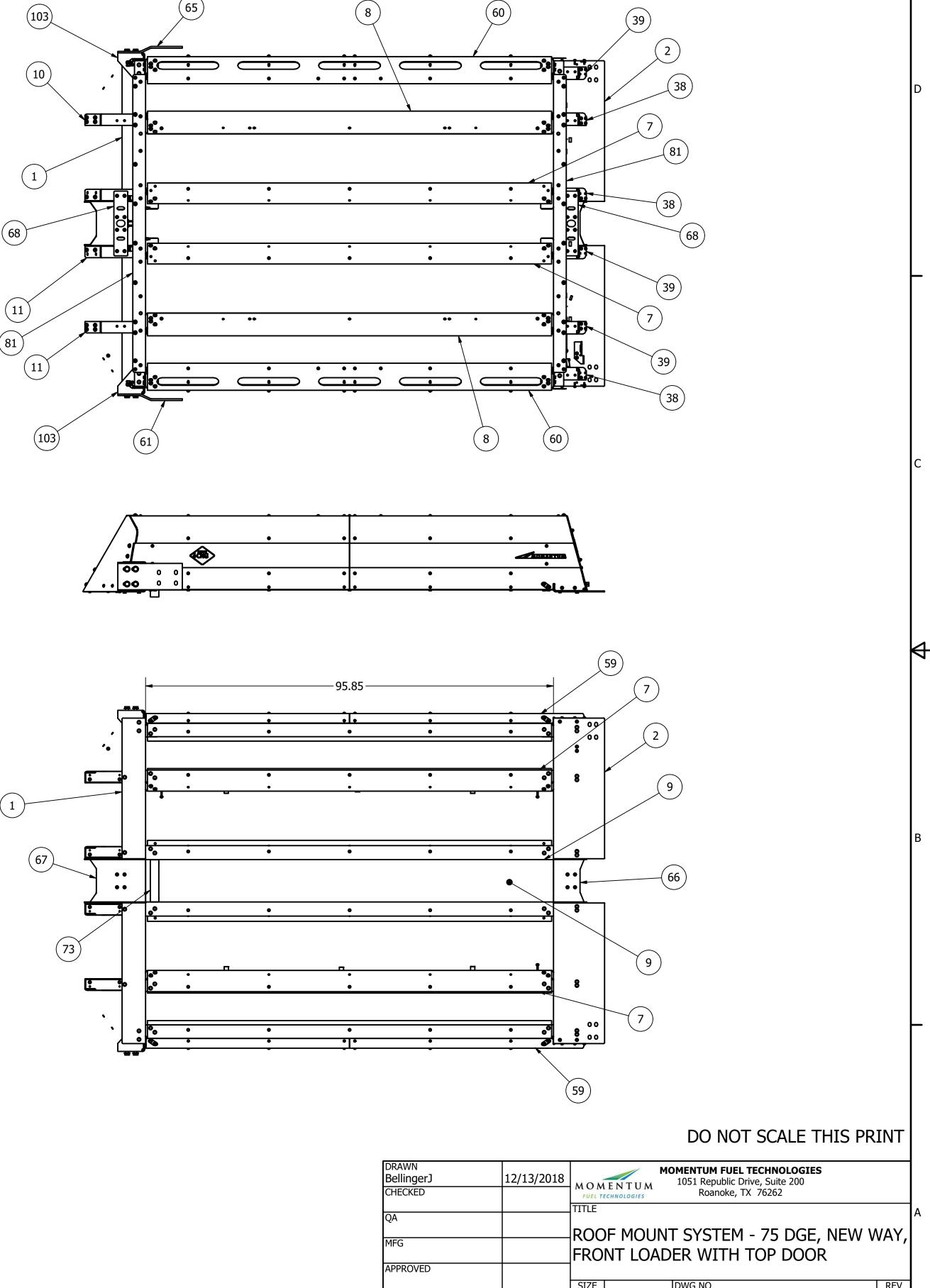


D

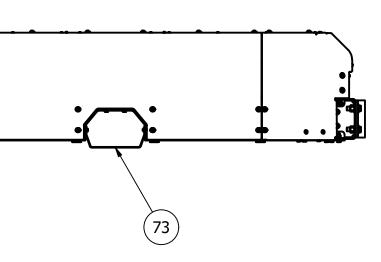
SCALE

400-007500-6201113

SHEET 4 OF 5 1

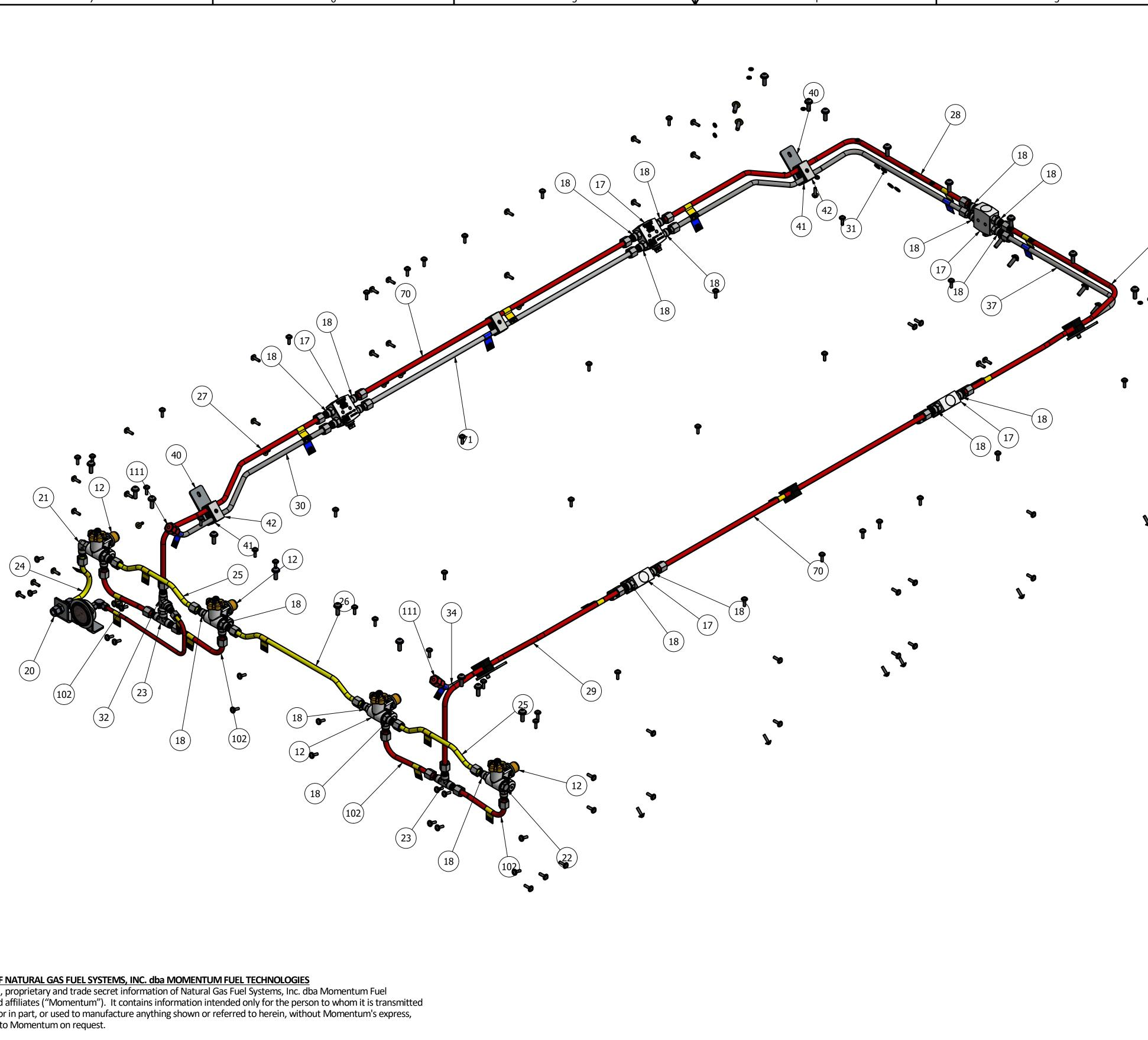


ALL DIMENSION TOLERANCES UNLESS NOTED ONE PLACE .Χ ±.06 ±.03 TWO PLACES .XX ±.010 THREE PLACES .XXX FOUR PLACES .XXXX $\pm .0010$ ALL MACHINED SURFACES TO BE 250 RMS UNLESS NOTED.



ΔŊ

N/A



<u>CONFIDENTIAL AND TRADE SECRET INFORMATION OF NATURAL GAS FUEL SYSTEMS, INC. dba MOMENTUM FUEL TECHNOLOGIES</u> This document and the information in it is confidential, proprietary and trade secret information of Natural Gas Fuel Systems, Inc. dba Momentum Fuel Technologies on behalf of itself and its subsidiaries and affiliates ("Momentum"). It contains information intended only for the person to whom it is transmitted and may not be disclosed to any third party, in whole or in part, or used to manufacture anything shown or referred to herein, without Momentum's express, written parmission. This desument must be returned to Momentum on request. written permission. This document must be returned to Momentum on request.

Any form of reproduction, dissemination, copying, disclosure, modification, distribution, and or publication of this document and the information contained herein is strictly prohibited.

This notice must appear on any complete or partial reproduction of this document or the information contained herein.

Copyright © 2016 Natural Gas Fuel Systems, Inc. dba Momentum Fuel Technologies. All rights reserved.

A

ALL DIMENSION TOLERANCES UNLESS NOTED ONE PLACE ±.06 .Χ TWO PLACES .XX ±.03 ±.010 THREE PLACES .XXX FOUR PLACES .XXXX ±.0010 ALL MACHINED SURFACES TO BE 250 RMS UNLESS NOTED.

ΔŊ

DRAWN BellingerJ CHECKED	12/13/2018	MOMENTUM	MOMENTUM FUEL TECHNOLOGIES 1051 Republic Drive, Suite 200 Roanoke, TX 76262
QA		TITLE	
MFG			JNT SYSTEM - 75 DGE, NEW WAY, ADER WITH TOP DOOR
APPROVED			
Part Mass N/A		D SIZE	DWG NO REV 400-007500-6201113
		SCALE	SHEET 5 OF 5
	2		1

DO NOT SCALE THIS PRINT



